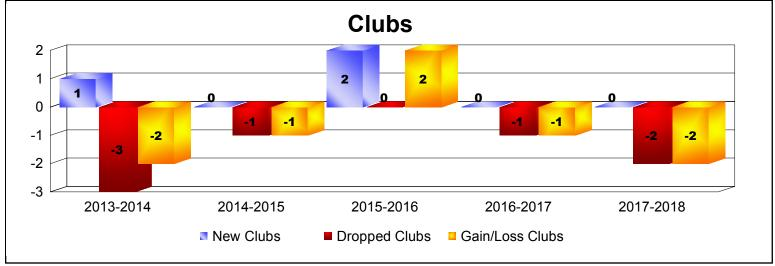
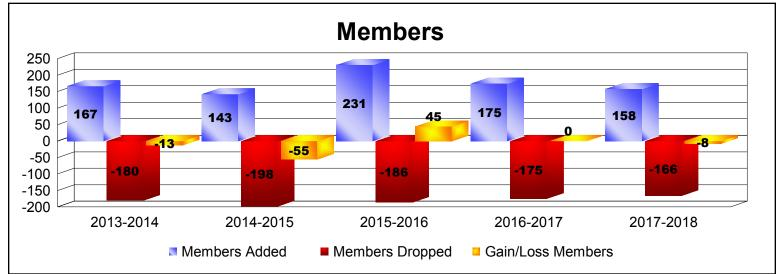
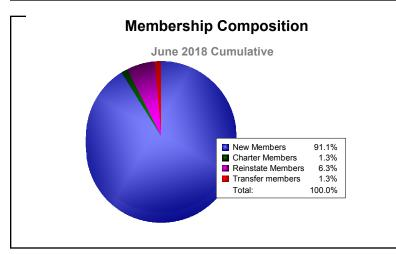
District LD 6

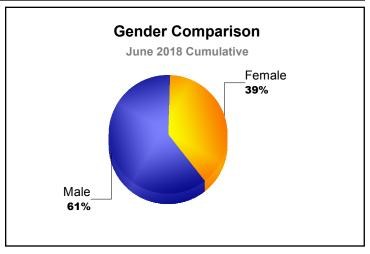
As of June 2018 Cumulative

Year	New Clubs	Dropped Clubs	Gain/ Loss Clubs	New Members	Charter Members	Reinstate Members	Transfer Members	Total Member Added	Total Members Dropped	Gain/ Loss Members
2013-2014	1	-3	-2	119	23	24	1	167	-180	-13
2014-2015	0	-1	-1	120	13	10	0	143	-198	-55
2015-2016	2	0	2	138	80	9	4	231	-186	45
2016-2017	0	-1	-1	170	1	3	1	175	-175	0
2017-2018	0	-2	-2	144	2	10	2	158	-166	-8
Average	1	-1	-1	138	24	11	2	175	-181	-6









MBR0065 Page 1 of 1 8/27/2018 9:27:47AM